


CLF7045T-100M

Applications		Commercial Grade
Feature	Wire Wound	Wire Wound
	Shield	Magnetic Shield
	Ferrite Core	Ferrite Core
Series	CLF Series / CLF7045 Type	
Status	PROD	





Size	
Length(L)	7.20mm +/-0.20mm
Width(W)	6.90mm +/-0.20mm
Thickness(T)	4.50mm +/-0.30mm
Recommended Land Pattern (A)	1.70mm Nom.
Recommended Land Pattern (B)	4.40mm Nom.
Recommended Land Pattern (C)	2.20mm Nom.

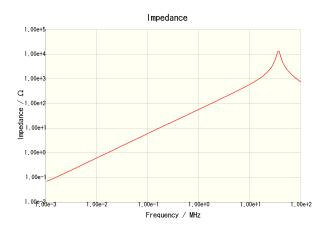
Electrical Characteristics				
Inductance	10uH +/-20% at 100kHz			
Rated Current (L Change) [Typ.]	2.7A (10% Down)			
Rated Current (Temperature Rise) [Typ.]	2.5A (30degC Rise)			
DC Resistance [Nom.]	38mΩ			
DC Resistance [Max.]	45.6mΩ			

Other				
Operating Temp. Range (Including Self-Temp. Rise)	-40 to 105degC			
Soldering Method	Reflow, Iron Soldering			
AEC Q200	No			
Packing	Blister (Plastic)Taping [330mm Reel]			
Package Quantity	1000 Pcs Min.			
Weight	0.8g			

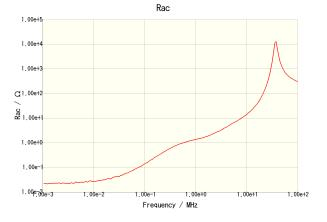
•This PDF document was created based on the data listed on the TDK Corporation website. •All specifications are subject to change without notice. **⊗TDK** Inductors(Coils)

CLF7045T-100M

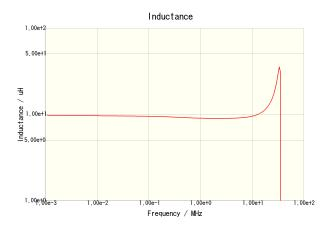
Characteristic Graphs (This is reference data, and does not guarantee the product's characteristics.)

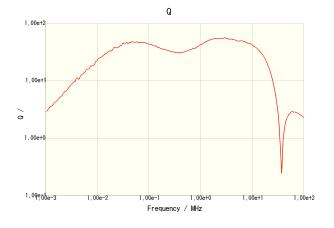






CLF7045T-100M





CLF7045T-100M



•This PDF document was created based on the data listed on the TDK Corporation website. •All specifications are subject to change without notice.

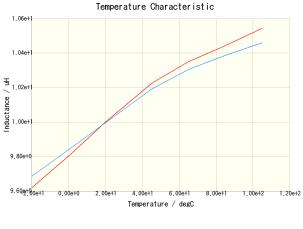


CLF7045T-100M

Characteristic Graphs (This is reference data, and does not guarantee the product's characteristics.)

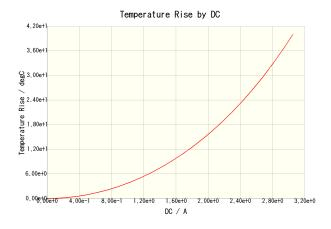


CLF7045T-100M(Amb. Temp. = 20degc)



CLF7045T-100M(DC = 0A)

CLF7045T-100M(DC = 1.25A)



CLF7045T-100M(Amb. Temp. = 20degc)

•This PDF document was created based on the data listed on the TDK Corporation website. •All specifications are subject to change without notice.