

CLF10040T-3R3N

Applications

Commercial Grade

Feature

Wire Wound

Shield

Magnetic Shield

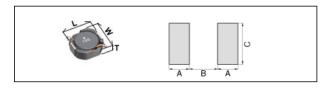
Ferrite Core

Series

CLF Series / CLF10040 Type

Status

PROD









Size	
Length(L)	10.00mm +/-0.30mm
Width(W)	9.70mm +/-0.30mm
Thickness(T)	3.80mm +/-0.30mm
Recommended Land Pattern (A)	2.50mm Nom.
Recommended Land Pattern (B)	5.60mm Nom.
Recommended Land Pattern (C)	3.20mm Nom.

Electrical Characteristics		
Inductance	3.3uH +/-30% at 100kHz	
Rated Current (L Change) [Typ.]	6.6A (10% Down)	
Rated Current (Temperature Rise) [Typ.]	4.8A (30degC Rise)	
DC Resistance [Nom.]	11mΩ	
DC Resistance [Max.]	14.3mΩ	

Other	
Operating Temp. Range (Including Self-Temp. Rise)	-40 to 105degC
Soldering Method	Reflow, Iron Soldering
AEC Q200	No
Packing	Blister (Plastic)Taping [330mm Reel]
Package Quantity	800Pcs Min.
Weight	1.3g

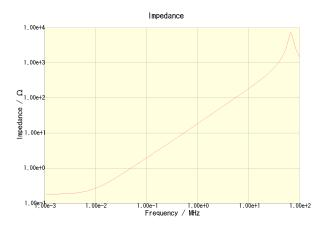
[•]This PDF document was created based on the data listed on the TDK Corporation website.

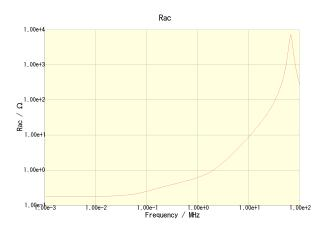
[•]All specifications are subject to change without notice.



CLF10040T-3R3N

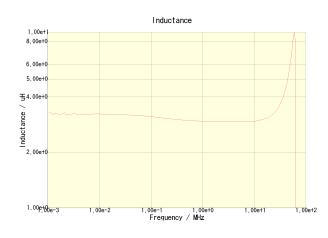
Characteristic Graphs (This is reference data, and does not guarantee the product's characteristics.)

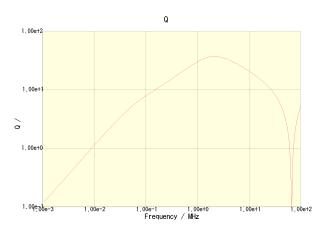




CLF10040T-3R3N







CLF10040T-3R3N

CLF10040T-3R3N

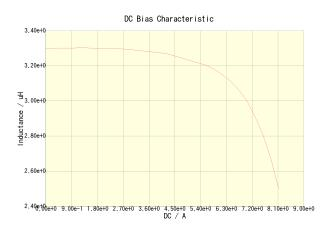
[•]This PDF document was created based on the data listed on the TDK Corporation website.

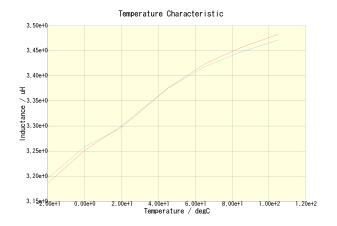
[•]All specifications are subject to change without notice.



CLF10040T-3R3N

Characteristic Graphs (This is reference data, and does not guarantee the product's characteristics.)

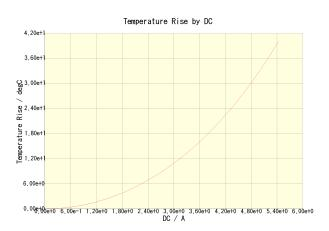




CLF10040T-3R3N(Amb. Temp. = 20degc)

CLF10040T-3R3N(DC = 0A)

CLF10040T-3R3N(DC = 2.4A)



CLF10040T-3R3N(Amb. Temp. = 20degc)

[•]This PDF document was created based on the data listed on the TDK Corporation website.

[•]All specifications are subject to change without notice.