

## CLF6045T-150M

Applications

Commercial Grade

Feature

Wire Wound

Shield

Magnetic Shield

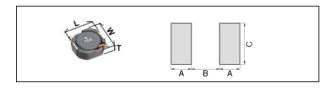
Ferrite Core

Series

CLF Series / CLF6045 Type

Status

PROD









Size	
Length(L)	6.20mm +/-0.20mm
Width(W)	5.90mm +/-0.20mm
Thickness(T)	4.50mm +/-0.30mm
Recommended Land Pattern (A)	1.70mm Nom.
Recommended Land Pattern (B)	3.60mm Nom.
Recommended Land Pattern (C)	2.20mm Nom.

Electrical Characteristics		
Inductance	15uH +/-20% at 100kHz	
Rated Current (L Change) [Typ.]	1.5A (10% Down)	
Rated Current (Temperature Rise) [Typ.]	2A (30degC Rise)	
DC Resistance [Nom.]	55mΩ	
DC Resistance [Max.]	66mΩ	

Other		
Operating Temp. Range (Including Self-Temp. Rise)	-40 to 105degC	
Soldering Method	Reflow, Iron Soldering	
AEC Q200	No	
Packing	Blister (Plastic)Taping [330mm Reel]	
Package Quantity	1000Pcs Min.	
Weight	0.6g	

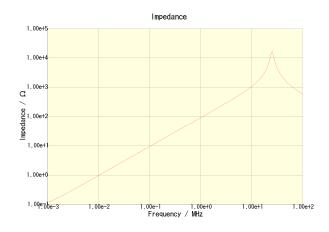
<sup>•</sup>This PDF document was created based on the data listed on the TDK Corporation website.

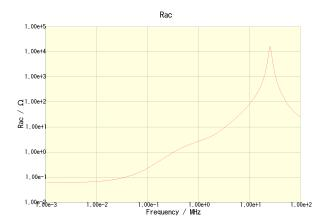
<sup>•</sup>All specifications are subject to change without notice.



## CLF6045T-150M

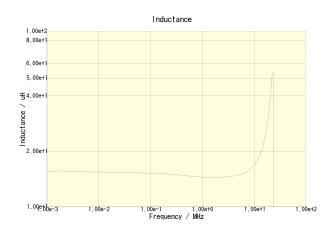
## Characteristic Graphs (This is reference data, and does not guarantee the product's characteristics.)

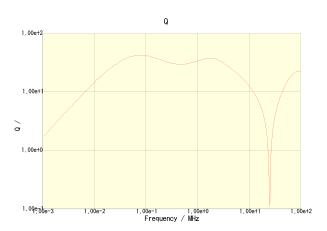




CLF6045T-150M

CLF6045T-150M





CLF6045T-150M

CLF6045T-150M

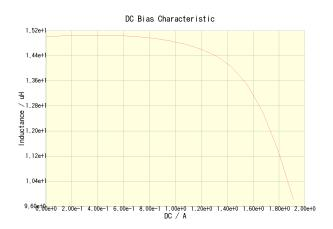
<sup>•</sup>This PDF document was created based on the data listed on the TDK Corporation website.

<sup>•</sup>All specifications are subject to change without notice.



## CLF6045T-150M

# Characteristic Graphs (This is reference data, and does not guarantee the product's characteristics.)

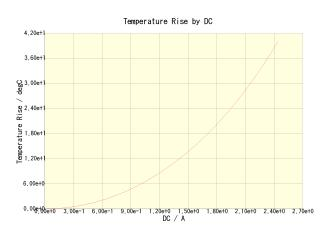




**CLF6045T-150M(Amb. Temp. = 20degc)** 

CLF6045T-150M(DC = 0A)

CLF6045T-150M(DC = 0.75A)



CLF6045T-150M(Amb. Temp. = 20degc)

<sup>•</sup>This PDF document was created based on the data listed on the TDK Corporation website.

<sup>•</sup>All specifications are subject to change without notice.