

CLF6045T-331M

Applications

Commercial Grade

Feature

Wire Wound

Shield

Magnetic Shield

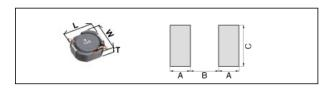
Ferrite Core

Series

CLF Series / CLF6045 Type

Status

PROD









Size	
Length(L)	6.20mm +/-0.20mm
Width(W)	5.90mm +/-0.20mm
Thickness(T)	4.50mm +/-0.30mm
Recommended Land Pattern (A)	1.70mm Nom.
Recommended Land Pattern (B)	3.60mm Nom.
Recommended Land Pattern (C)	2.20mm Nom.

Electrical Characteristics		
Inductance	330uH +/-20% at 100kHz	
Rated Current (L Change) [Typ.]	350mA (10% Down)	
Rated Current (Temperature Rise) [Typ.]	440mA (30degC Rise)	
DC Resistance [Nom.]	970mΩ	
DC Resistance [Max.]	1.164Ω	

Other	
Operating Temp. Range (Including Self-Temp. Rise)	-40 to 105degC
Soldering Method	Reflow, Iron Soldering
AEC Q200	No
Packing	Blister (Plastic)Taping [330mm Reel]
Package Quantity	1000Pcs Min.
Weight	0.6g

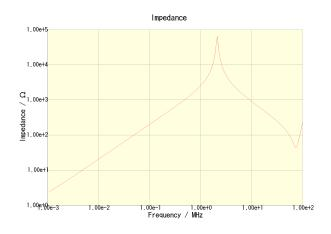
[•]This PDF document was created based on the data listed on the TDK Corporation website.

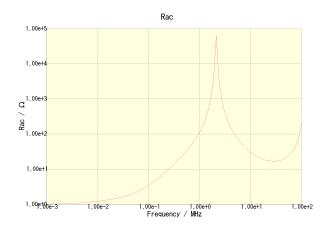
[•]All specifications are subject to change without notice.



CLF6045T-331M

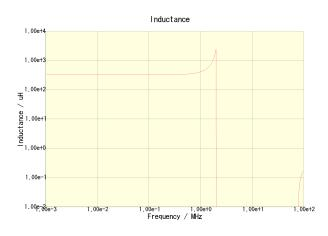
Characteristic Graphs (This is reference data, and does not guarantee the product's characteristics.)

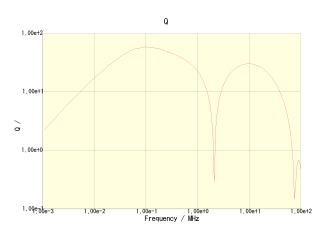




CLF6045T-331M

CLF6045T-331M





CLF6045T-331M

CLF6045T-331M

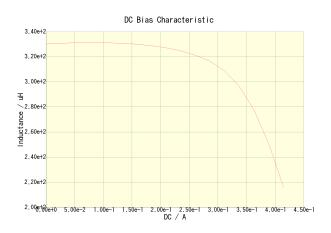
[•]This PDF document was created based on the data listed on the TDK Corporation website.

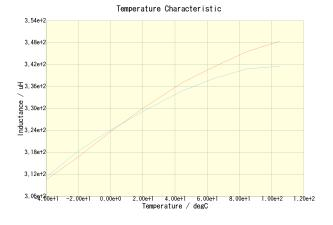
[•]All specifications are subject to change without notice.



CLF6045T-331M

Characteristic Graphs (This is reference data, and does not guarantee the product's characteristics.)

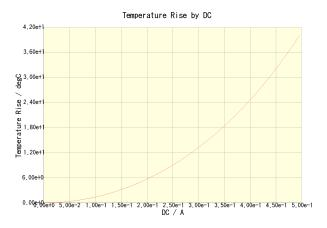




CLF6045T-331M(Amb. Temp. = 20degc)

CLF6045T-331M(DC = 0A)

CLF6045T-331M(DC = 0.175A)



CLF6045T-331M(Amb. Temp. = 20degc)

[•]This PDF document was created based on the data listed on the TDK Corporation website.

[•]All specifications are subject to change without notice.