


CLF6045T-4R7N

Applications		Commercial Grade
Feature	Wire Wound	Wire Wound
	Shield	Magnetic Shield
	Ferrite Core	Ferrite Core
Series	CLF Series / CLF6045 Type	
Status	PROD	





Size	
Length(L)	6.20mm +/-0.20mm
Width(W)	5.90mm +/-0.20mm
Thickness(T)	4.50mm +/-0.30mm
Recommended Land Pattern (A)	1.70mm Nom.
Recommended Land Pattern (B)	3.60mm Nom.
Recommended Land Pattern (C)	2.20mm Nom.

Electrical Characteristics				
Inductance	4.7uH +/-30% at 100kHz			
Rated Current (L Change) [Typ.]	2.5A (10% Down)			
Rated Current (Temperature Rise) [Typ.]	3.2A (30degC Rise)			
DC Resistance [Nom.]	23mΩ			
DC Resistance [Max.]	29.9mΩ			

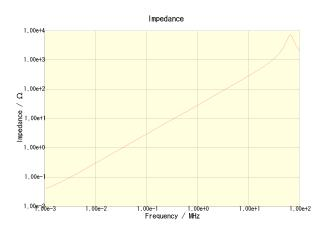
Other				
Operating Temp. Range (Including Self-Temp. Rise)	-40 to 105degC			
Soldering Method	Reflow, Iron Soldering			
AEC Q200	No			
Packing	Blister (Plastic)Taping [330mm Reel]			
Package Quantity	1000Pcs Min.			
Weight	0.6g			

•This PDF document was created based on the data listed on the TDK Corporation website. •All specifications are subject to change without notice. **⊗TDK** Inductors(Coils)

CLF6045T-4R7N

Characteristic Graphs (This is reference data, and does not guarantee the product's characteristics.)

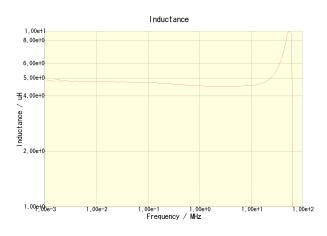
1,00e+4

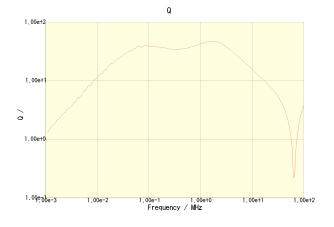




Rac

CLF6045T-4R7N





CLF6045T-4R7N

CLF6045T-4R7N

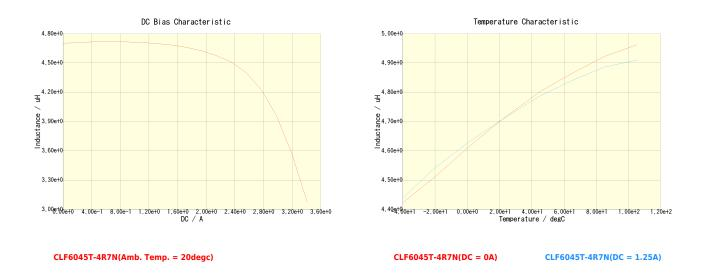


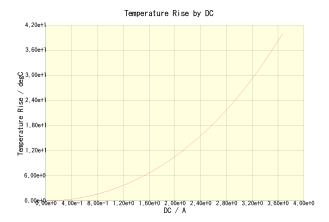
This PDF document was created based on the data listed on the TDK Corporation website.All specifications are subject to change without notice.



CLF6045T-4R7N

Characteristic Graphs (This is reference data, and does not guarantee the product's characteristics.)





CLF6045T-4R7N(Amb. Temp. = 20degc)

This PDF document was created based on the data listed on the TDK Corporation website.All specifications are subject to change without notice.